Multi-Functional Pull Down Shelf



[PRODUCT NAME]

Multi-Functional Pull Down Shelf

[PRODUCT DESCRIPTION]

The Multi Functional Pull Down Shelf is a chromeplated two-tier pull-down shelf that brings dishes and spice utensils down 10.8" while pulling out 10.8" from the cabinet. This functional pullout features a unique gas-assisted lifting/lowering mechanism that provides unparalleled stability through the entire range of motion. The Pull-Down Shelf includes both side and bottom mount brackets and is available for 24", 28", 32", and 36" wall cabinets.

DESIGN CONCEPT

This multi-functional pull-down shelf is an improved version of the spice pull-down lift system, designed to place dishes and utensils on higher cabinets.



PRODUCT FEATURE

:: BRING IT TO YOU: Bring dish and tableware to you with this convenient gas-assisted 2-tier cabinet pull-down locking shelving system that is capable of pulling down 10.8-inches and pulling 10.8 inches out of your cabinets.

EXTRA DURABILITY: Heavy-gauge wire construction provides extra durability and elegance, and a storage solution for spices utensils.

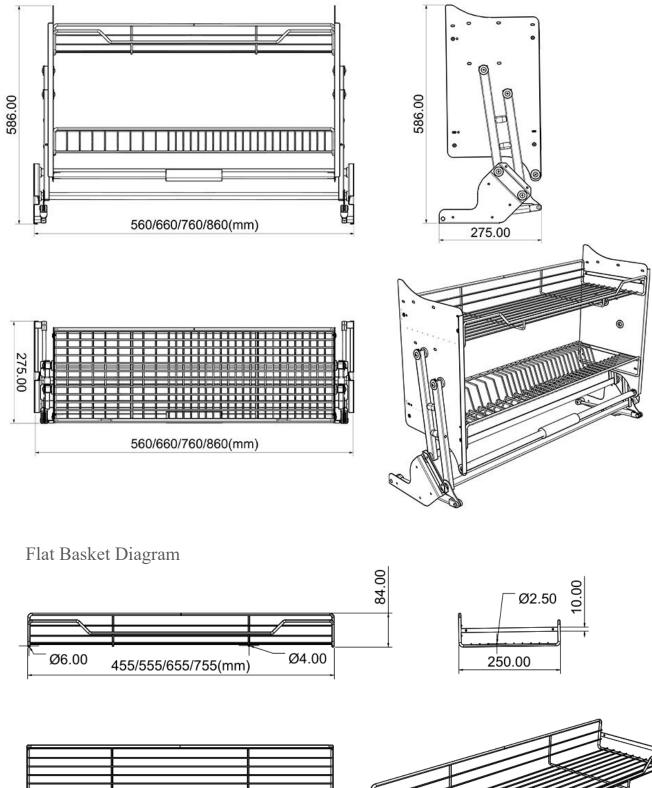
:: EASY INSTALLATION: Easily mounts to the floor or interior side of a wall cabinet, and is designed to fit in any wall cabinet with a width of 24", 28", 32", or 36".

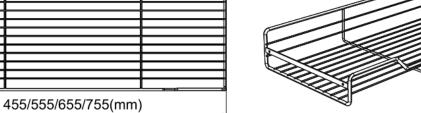
:: DIMENSIONS: (W x D x H): (22"-34")W x 11"D x 23"H.

:: INCLUDES: one pull-down shelf system and mounting hardware.

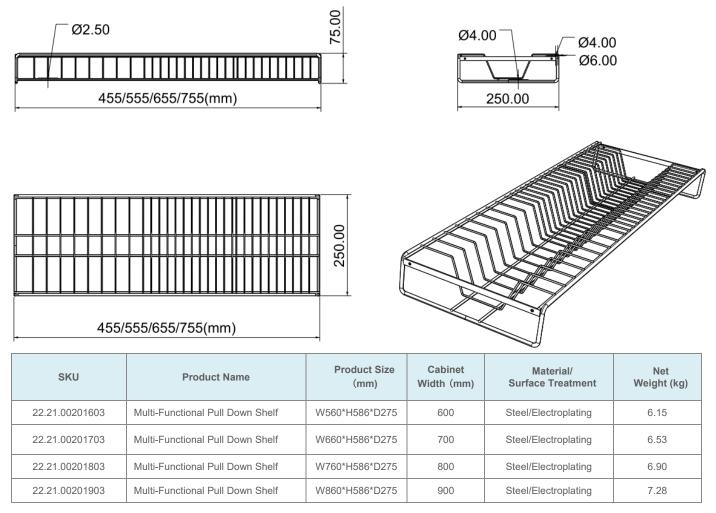
PRODUCT SPECIFICATION

Frame Diagram





V-shaped Basket Diagram



NOTES ON ORDERING

:: The main frame is chrome-plated. If you want stainless steel, please specify and customize the material separately.

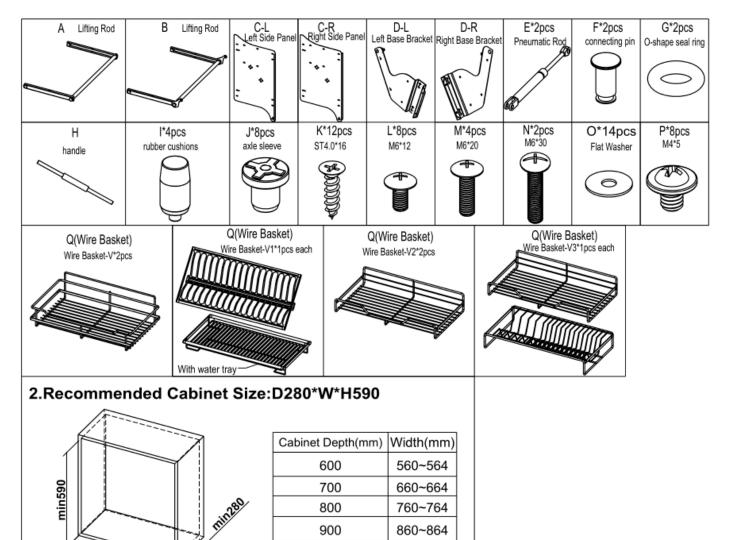
:: This product is available in four sizes, which are suitable for 600, 700, 800, and 900 mm wide cabinets. Please specify the right size to fit the cabinet

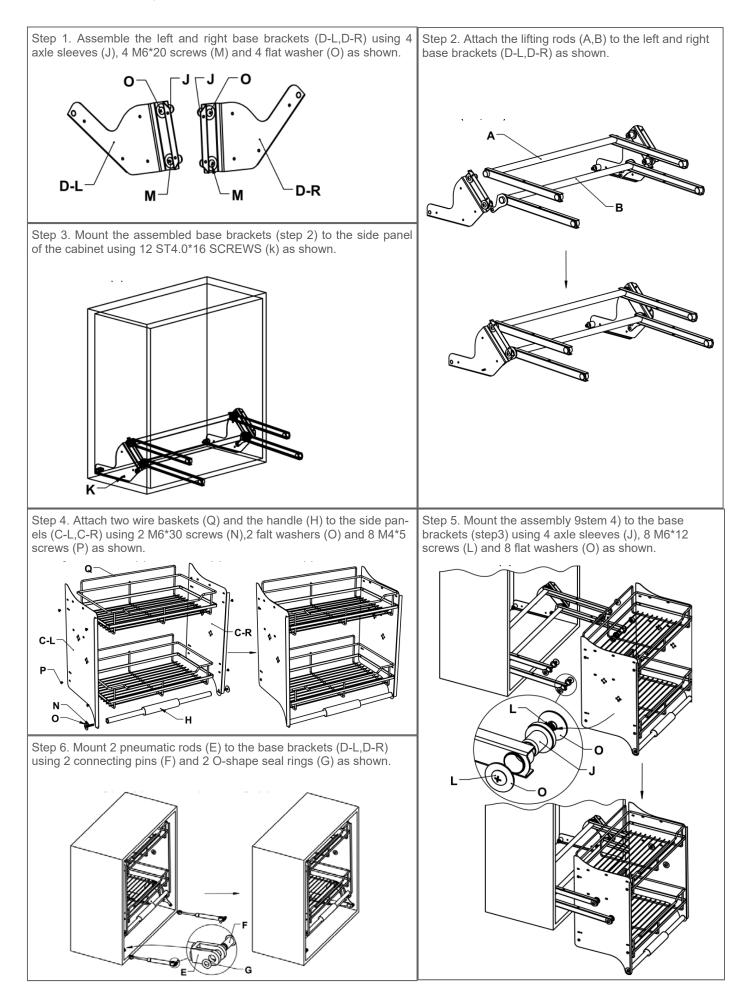


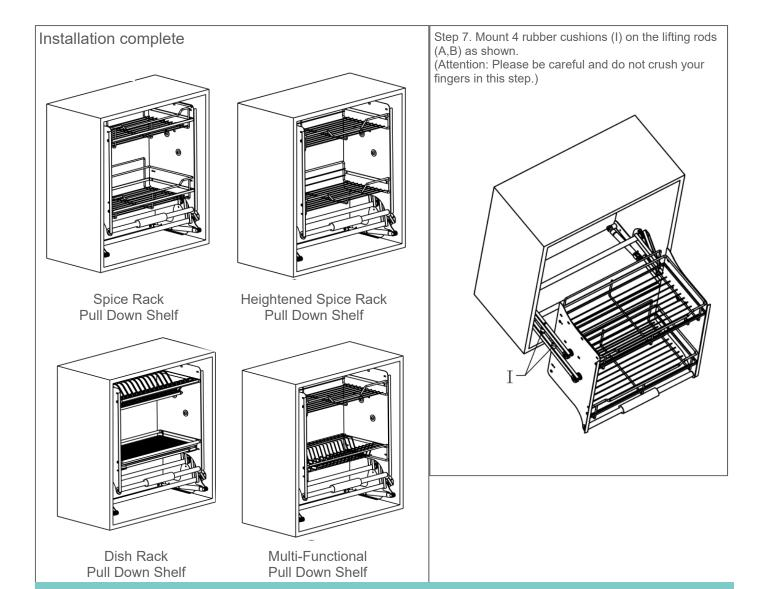
INSTALLATION GUIDE

1. Accessories:

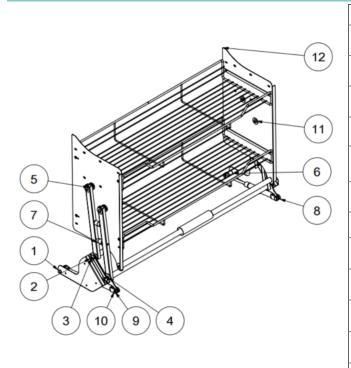
W







PACKING LIST



No.	Parts Name	Quantity		
1	Left base bracket	1		
2	Flat washer Ø8 x 25 x 1.5	12		
3	M6 x 20 screw	4		
4	Axle sleeve	8		
5	Lifting rod A	1		
6	Right base bracket	1		
7	Lifting rod B	1		
8	Pneumatic rod	2		
9	Connecting pin	2		
10	O-shape seal ring	2		
11	Screws M6 x 12	8		
12	Baskets	1 set		

SHIPPING INFORMATION

SKU	Sets/ CTN	Net Weight/ CTN (kg)	Gross Weight/ CTN (kg)	Package Size (mm)	Sets/ 20 GP	Sets/ 40 GP	Sets/ 40 HQ
22.21.00201603	1	6.15	6.55	540 * 350 * 120	1230	2550	2990
22.21.00201703	1	6.53	6.93	640 * 350 * 120	1040	2160	2530
22.21.00201803	1	6.90	7.30	740 * 350 * 120	900	1870	2190
22.21.00201903	1	7.28	7.68	840 * 350 * 120	790	1640	1930

The above container load quantity is a reference value.





Venace Intelligent Technology Inc. http://www.venace.com