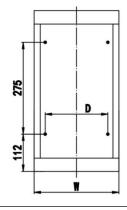
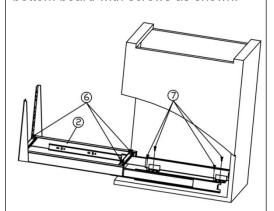
Installation In 200-400 mm Wide Cabinets:

Step 1: Mark the mounting holes on the bottom board of the cabinet as shown.

柜体宽度▼(mm)	尺寸D(mm) 41.5 81.5 126.5 176.5	
200		
250		
300		
350		
400	241.5	



Step 2: Fix the base frame on the bottom board with screws as shown.

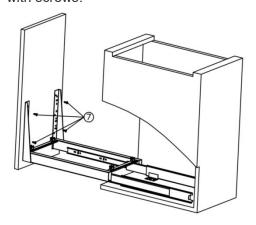


Step 3: Mark the mounting holes on the cabinet door as shown.

121

柜体宽度(mm)	尺寸E(mm)		
200	135		
250	175		
300	220 270		
350			
400	335		

Step 4: Fix the base frame on the door with screws.



Step 5: Install the organizer frame on the base frame as shown. And install other accessories on the corresponding positions of the organizer frame.

